Surname	Centre Number	Candidate Number
Other Names		2

GCE A LEVEL



A420U20-1





PHYSICS – A level component 2 Electricity and the Universe

FRIDAY, 8 JUNE 2018 - MORNING

2 hours

For Examiner's use only			
Question	Maximum Mark	Mark Awarded	
1.	7		
2.	14		
3.	20		
4.	13		
5.	6		
6.	12		
7.	16		
8.	12		
Total	100		

ADDITIONAL MATERIALS

In addition to this examination paper, you will require a calculator and a Data Booklet.

INSTRUCTIONS TO CANDIDATES

Use black ink or black ball-point pen.

Write your answers in the spaces provided in this booklet.

Write your name, centre number and candidate number in the spaces at the top of this page. Answer **all** questions.

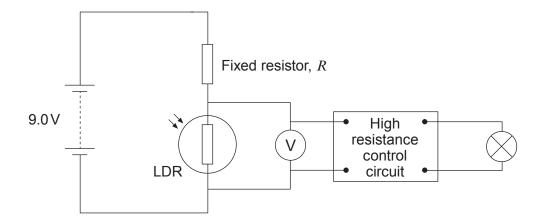
INFORMATION FOR CANDIDATES

The total number of marks is given in brackets at the end of each question or part-question.

The assessment of the quality of extended response (QER) will take place in Q5.

Answer all questions.

1. (a) An engineer investigates the use of a light dependent resistor (LDR) as a light sensor in a potential divider circuit. He designs the following sensing circuit to operate a 230 V lamp in the dark.



The control circuit draws a negligible current. During his research, the engineer determines the following facts:

The control circuit requires at least 4.0 V to activate. The LDR the engineer intends to use has a resistance of 2.4 k Ω at the light intensity required to switch the lamp on.

(i)	Explain how the current in the LDR changes as the light intensity decreases.	
(ii)	Determine a suitable value for the fixed resistor R , which would allow the lamp to switched on.	

•••••		

PMT

(b)	When installing the circuit, the engineer made the mistake of placing the lamp near the LDR. The engineer noted that, when in the dark, the lamp kept turning on and o repeatedly rather than staying on. Explain why this was the case.	
•••••		

7

A420U201 03

a)	(i) State what is meant by electric current.	[1]
	(ii) Show that the unit of resistance, the ohm (Ω), can be expressed as: $\mbox{Js } \mbox{C}^{-2}$	[2]
))	The following circuit shows an arrangement of identical resistors labelled P, Q,	S and T
	connected to a fixed pd of 9.0 V. $V_{\rm P}$ and $V_{\rm T}$ are the pds across P and T respective. There is a current of 0.40 A in Q and S.	very.
	0.40 A Q S P T T	
	(i) Show that $V_{\rm P}$ = 1.5 $V_{\rm T}$.	[2]
	(ii) Hence or otherwise show that the values given in the diagram are consist the resistance of each resistor being 4.5 Ω .	tent with

Fxaminer

PMT

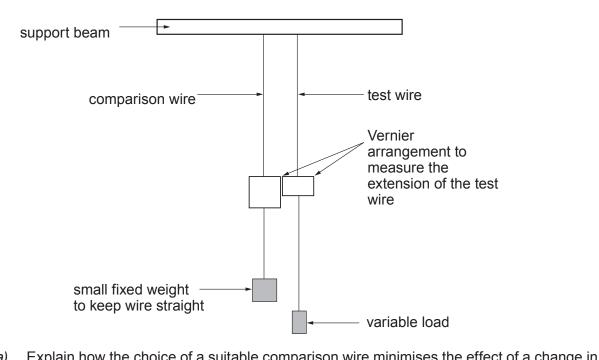
(c)	Show that the total energy dissipated per second in the whole circuit is 15 times more than the energy dissipated per second in resistor Q. [3]	only	
(d) 	Resistor T is now removed from the circuit. Explain the effect this will have on the ratio calculated in part (c). [3]		
			101
			A420U201
		1/1	

Turn over. (A420U20-1) © WJEC CBAC Ltd.

BLANK PAGE

PMT

3. Kiera uses the following apparatus to find the Young modulus of a metal alloy in the form of a wire.



(<i>a</i>)	temperature.	[2]

(<i>D</i>)	She determines the mean diameter to be 0.16 mm. Calculate the cross-sectional area the wire in m ² , along with its percentage uncertainty .	

(c)	Kiera then uses a metre ruler with a resolution of 1 mm to measure the initial length of the

	the percentage uncertainty in this reading can be considered negligible.	na [2]
• • • • • • • • • • • • • • • • • • • •		

© WJEC CBAC Ltd. (A420U20-1) Turn over.

Kiera adds various masses to the test wire and measures the extension. The table shows (d) the extension of the wire for increasing load.

Load (negligible absolute uncertainty) / N	Mean extension / mm	Absolute uncertainty in extension / mm
1.96	1.4	± 0.2
3.92	2.7	± 0.2
5.89	4.1	± 0.2
7.85	5.5	± 0.2
9.81	6.8	± 0.2

Kiera plots a graph (shown opposite) of load against extension from her data, but does not include error bars.

	(١)	I.	Add error bars for the extension on the plotted points.	[1]
		II.	Draw lines of maximum gradient and minimum gradient argradients of both lines.	nd determine the [3]
	(ii)	Hend	ce, calculate the mean gradient and the percentage uncertain	inty in its value. [2]
	······			
(e)	Dete	ermine answe	the Young modulus of the metal alloy, along with its absolute er to an appropriate number of significant figures.	uncertainty. Give [5]
			@WUFC CDAC Ltd.	

Examiner

PMT

State which of the measurements contributes most to the overall uncertainty in your answer and suggest **one** change Kiera could make to her experiment which would reduce the size of this uncertainty. [2] Load/N 10.00 9.00 8.00 7.00 6.00 5.00 4.00 3.00 2.00 1.00 20 1.0 2.0 3.0 4.0 5.0 6.0 7.0 8.0 Extension/mm

Turn over.

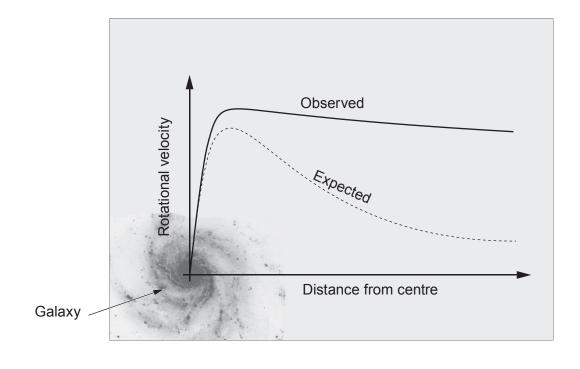
4.	(a)	(i)	Use the Principle of Conservation of Energy to show that the critical density, $\rho_{\rm c}$, of the universe is given by: [4]	Examiner only
			$\rho_{\rm c} = \frac{3H_0^2}{8\pi G}$	
		(ii)	Use the above equation to show that the critical density of the universe corresponds to approximately 5 atoms of hydrogen per m ³ . [2]	
			I	

(b)	Astro gala	onomers analysing the wavelengths of the dark lines from the line spectrum of a distar xy note that they are increased by 16% compared with their normal wavelengths.	Examiner only
	(i)	State why there is an increase in wavelength. [1	
	(ii)	Calculate the distance of the galaxy from Earth. [3]
(0)	Ctoti	nor an accumention, actimate the are of the universe in years.	
(c)	Stati	ng an assumption, estimate the age of the universe in years. [3	

13

Examiner only

5. The diagram shows the key features of the rotation curves for a distant spiral galaxy. Explain how these features relate to the structure and motion of the galaxy. [6 QER]



6

BLANK PAGE

6.	(a)	Defir	ne the <i>capacitance</i> of a capacitor.] Examination only
	(b)		capacitors, initially uncharged, are arranged in series as shown. When a battery inected across A and B, the charge on plate P is found to be +75 nC.	s
			A P Q R S	
		(i)	Write down the charges on each of the plates Q, R and S. Give a reason for you answer to the charge on plate S. Charge on Q: Charge on R: Charge on S: Reason:	
		(ii)	Calculate the pd across A and B.	 :1

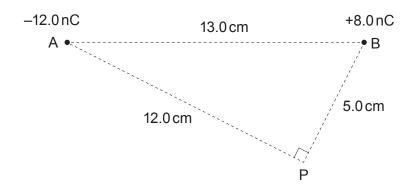
	(iii)	A Physics student makes the following comment:	Examiner only
		For capacitors in series, a capacitor of higher capacitance stores more energy than a capacitor of smaller capacitance.	
		By considering this combination of capacitors, investigate whether or not the student is correct. [2]	
(c)	is prodecre or me	e computer keyboards work on the principle of varying capacitance. When a key essed, a spring is compressed and the separation of two parallel metal plates is eased. The computer responds if the increase in capacitance of the plates is 0.20 pF ore. diagram shows how a single key is constructed.	
Mo	veable	d keyboard base e metal plate d metal plate Initial separation of plates = 5.2×10^{-3} m Initial capacitance = 0.27 pF Plate area = 1.6×10^{-4} m ²	
	wher	designers of a keyboard require that the increase in capacitance of $0.20\mathrm{pF}$ occurs a force of $0.20\mathrm{N}$ is exerted on a key. Different springs are available, of spring stant $90\mathrm{N}\mathrm{m}^{-1}$, $120\mathrm{N}\mathrm{m}^{-1}$ and $150\mathrm{N}\mathrm{m}^{-1}$. Determine which (if any) of these springs d be suitable in meeting the designer's requirements. The capacitor is filled with air. [4]	

Examiner only

7. (a) Complete the following table:

Quantity	Definition	Vector or Scalar
Electric field strength, ${\it E}$		
Electric potential, V		

(b) Point charges of -12.0 nC and +8.0 nC are placed at A and B, 13.0 cm apart as shown. P is a point in space which is 12.0 cm from A and 5.0 cm from B.



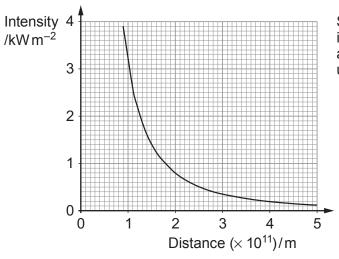
- (i) Draw on the diagram **two** arrows to show the directions of the field strength at P due to each charge. [1]
- (ii) Hence draw on the diagram **one** arrow to represent the direction of the resultant field strength at P. **Label this arrow R**. [1]

	(iii)	Calculate the magnitude and direction of the electric field strength at P.		amine only
(c)	(i)	Show that the potential at P is + 540 V.	[2]	
	(ii)	Calculate the gain in kinetic energy in joules of an electron as it moves from ir to P.	nfinity [2]	
(d)	With	out calculation, explain how the de Broglie wavelength of the electron changes	as it [3]	

16

Examiner

8. (a) Diagram 1 shows how the intensity of electromagnetic radiation from the Sun varies with distance from its centre. Diagram 2 shows how the intensity of the radiation incident on the Earth from the Sun is distributed across the spectrum.



Spectral intensity / arbitrary units

100 300 500 700 900 1100

Diagram 1

Diagram 2

Wavelength/nm

(ii) Confirm that Diagram 1 shows the expected relationship between intensity and distance. [3]

(iii) Use Diagram 1 to show that the Sun's luminosity is about 4 × 10²⁶ W. [2]

(b) In 2006 scientists from the University of Hawaii used a solar telescope aboard NASA's Solar and Heliospheric Observatory satellite to measure the radius of the Sun with (they quote) "unprecedented accuracy". They measured it to be:
Solar and Heliospheric Observatory satellite to measure the radius of the Sun with (they
quote) dispresedented dodardoy. They medodred it to be.
R _{sun} = 696 342 km
Use information from Diagram 2 along with your answer to (a)(ii) to evaluate whether the information from Diagrams 1 and 2 are consistent with the scientists' findings. [5]
(c) For centuries scientists have attempted to measure the Sun's diameter accurately. The following article is taken from a scientific paper written in 2004:
The solar diameter, and its possible variation, have been the subject of careful measurements for over 350 years, with ever increasing accuracy. Different techniques have been used, and the instrumentation has evolved in time. However, the long-term evolution of the Sun is still a controversial subject. Even for the short term, the results are inconsistent even with the most advanced instruments presently in use. These discrepancies probably have several origins.
[Past, present and future measurements of the solar diameter: Gerard Thuillier, Sabatino Sofia, Margit Haberreiter November 2004]
Suggest two reasons why it has been difficult for scientists to determine an accurate value for the Sun's diameter. [2]

END OF PAPER